



86A

SPECIFICATIONS

- 316L SS Pressure Sensor
- Small Profile
- 0.5 4.5V High Level Output
- Gage, Absolute
- ASIC Calibrated

The 86A is a small profile, media compatible, piezoresistive silicon pressure sensor packaged in a 316L stainless steel housing. The 86A is designed for o-ring mounting. The sensing package utilizes silicone oil to transfer pressure from the 316L stainless steel diaphragm to the sensing element.

The 86A is designed for high performance, low pressure applications. A custom ASIC is used for temperature compensation, offset correction, and provides an amplified output of 0.5 to 4.5V.

For a similar sensor with a plastic threaded fitting, refer to the LM pressure transducer.

FEATURES

- O-Ring Mount
- -20°C to +85°C Operating Temperature Range
- ±1.0% Pressure Non Linearity
- Down to ±3.0% Total Error Band
- Solid State Reliability

APPLICATIONS

- Level Controls
- Tank Level Measurement
- OEM Equipment
- Corrosive Fluids and Gas Measurement Systems
- Sealed Systems
- Manifold Pressure Measurement
- Barometric Pressure Measurement
- Submersible Depth Monitoring

STANDARD RANGES

Range	psig	psia	Range	Barg	Bara
0 to 1	•		0 to .07	•	
0 to 2	•		0 to .14	•	
0 to 5	•		0 to .35	•	
0 to 15	•	•	0 to 1	•	•
0 to 30	•	•	0 to 2	•	•
0 to 50	•	•	0 to 5	•	•
0 to 100	•	•	0 to 7	•	•
0 to 150	•	•	0 to 10	•	•

Intermediate ranges available, contact factory.

Page 2

PERFORMANCE SPECIFICATIONS

Supply Voltage: 5.0Vdc

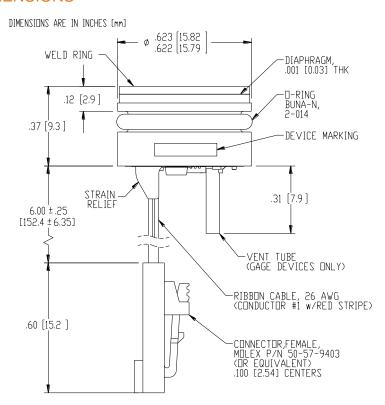
Ambient Temperature: 25°C (unless otherwise specified)

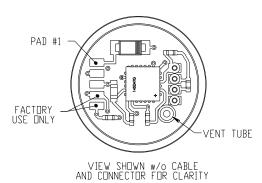
PARAMETERS	MIN	TYP	MAX	UNITS	NOTES	
Full Scale Output Span		4.5		V		
Zero Pressure Output (Offset)		0.5		V		
Pressure Non Linearity	-1	±0.3	1	%Span	1	
Pressure Hysteresis	-0.1		0.1	%Span		
Repeatability		±0.02		%Span		
Temperature Error – Span (0°C to 40°C)	1, 2psi and .07bar: ±2.0 ≥5psi or ≥.35bar: ±1.5			%Span	2	
Temperature Error – Zero (0°C to 40°C)	1, 2psi and .07bar: ±2.0 ≥5psi or ≥.35bar: ±1.5			%Span	2	
Accuracy (combined linearity, hysteresis, & repeatability)	0.25			%Span	1	
Total Error Band (includes calibration errors above & temperature effects over the compensated range)		, 2psi and .07bar: : 5psi and .35bar: ± >5psi or .35bar: ±3	5	%Span		
Supply Voltage	4.75	5.00	5.25	V	3	
Insulation Resistance (50Vdc)	50			ΜΩ	4	
Pressure Overload			3X	Rated		
Compensated Temperature	0		+40	ōC		
Operating Temperature	-20		+85	ōC		
Media – Pressure Port	Liquids and Ga	Liquids and Gases compatible with 316L Stainless Steel				

Notes

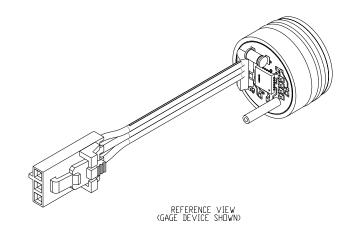
- 1.
- Best fit straight line. Over the compensated temperature range with respect to 25°C. 2.
- Guarantees output/input ratiometricity. Between case and sensing element. 3.
- 4.
- The maximum pressure that can be applied to a transducer without rupture of either the sensing element or transducer.

DIMENSIONS

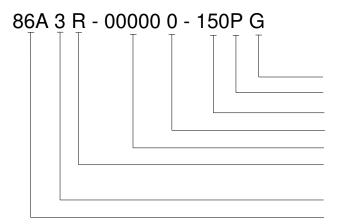




PAD/WIRE NO	FUNCTION		
1	+Vin		
2	GND		
3	+Vout		



ORDERING INFORMATION



Pressure Unit (G = Gage, A = Absolute)

Units (P = psi, B = Bar)

Pressure Range

Port Type (0 = Standard, X = Special)

Custom P/N (00000 = Standard Product)

Connection (R = 6" Ribbon Cable, C = 6" Ribbon Cable with Connector, X = Special Connection)

Output (3 = 0.5 to 4.5V, X = Special Output)

Model

NORTH AMERICA

Measurement Specialties, Inc., a TE Connectivity Company 45738 Northport Loop West Fremont, CA 94538 Tel: 1-800-767-1888

Fax: 1-510-498-1578 Sales: pfg.cs.amer@meas-spec.com

EUROPE

Measurement Specialties (Europe), Ltd., a TE Connectivity Company 26 Rue des Dames 78340 Les Clayes-sous-Bois, France Tel: +33 (0) 130 79 33 00 Fax: +33 (0) 134 81 03 59

Sales: pfg.cs.emea@meas-spec.com

ASIA

Measurement Specialties (China), Ltd., a TE Connectivity Company No. 26 Langshan Road Shenzhen High-Tech Park (North) Nanshan District, Shenzhen 518057 China

Tel: +86 755 3330 5088 Fax: +86 755 3330 5099

Sales: pfg.cs.asia@meas-spec.com

TE.com/sensorsolutions

Measurement Specialties, Inc., a TE Connectivity company.

Measurement Specialties, TE Connectivity, TE Connectivity (logo) and EVERY CONNECTION COUNTS are trademarks. All other logos, products and/or company names referred to herein might be trademarks of their respective owners.

The information given herein, including drawings, illustrations and schematics which are intended for illustration purposes only, is believed to be reliable. However, TE Connectivity makes no warranties as to its accuracy or completeness and disclaims any liability in connection with its use. TE Connectivity's obligations shall only be as set forth in TE Connectivity's Standard Terms and Conditions of Sale for this product and in no case will TE Connectivity be liable for any incidental, indirect or consequential damages arising out of the sale, resale, use or misuse of the product. Users of TE Connectivity products should make their own evaluation to determine the suitability of each such product for the specific application.

© 2015 TE Connectivity Ltd. family of companies All Rights Reserved.